





Fault Finding/Cable Length Measurement TDR

Accurately finds cable length, impediments in the cable and conditions at the end of every wire in your data, power, or communications/video system up to 3,000 ft.

With the complexity of today's electrical, data, voice and video signal carrying systems, you need a tool that is fast, accurate and easy to use to see down the wire and show the exact conditions that exist. Snap Shot[™] is that tool. Made in America with American technology, Snap Shot[™] is the new 21st century tool for testing every type of cable in any industry. Advanced Spread Spectrum TDR technology works in all wire environments and is immune to voltage, current, or data stream disruptions. See the true picture of your wiring and cable systems with Snap Shot[™] today.

Features

- Works on energized cables
- Finds cable length or distance to fault from one end
- Measures cable distance on spool
- Accuracy of 1% or better
- Calibrates NVP values
- Internal memory for storing most used NVP values
- Large backlit LCD display
- Built-in tone generator for cable tracing & identification
- · Loop test for continuous testing
- Displays length reading in feet or meters
- Auto-off to preserve battery life

Memory

Holds up to two different NVP values for multiple cable tests.

Calibration Ability to calibrate NVP for any cable



Test

Tests length, opens or shorts present on the cable, up to 3,000 ft.

Tone Generation

Produces four different tones for locating cables.



Description

The Snap Shot has the unique ability of calibrating any cable NVP value and using the unit's internal memory to store up to 2 of your most used cable NVP values. The large backlit LCD screen makes for easy viewing of results in all lighting conditions and the battery life is optimized with an auto power-off feature. On top of all of this the Snap Shot is designed and built in the USA.


Kit Part Numbers & Accessories

Product Number	Description
SS200	Snap Shot™ Main Unit with CA001, CA002, CA003, AD001 and AD002
CA001	Cable Assembly, Insulated Push-on F to RJ45 Plug
CA002	Cable Assembly, Insulated BNC to Alligator Clips
CA003	Cable Assembly, Insulated Push-On F-Conn to Alligator Clips
AD001	F-Connector Coupler, High Performance F81
AD002	Adapter, F-Jack to BNC Jack
CP100	Hanging T3 Pouch

Specifications

Physical Dimensions	Size: 17.3 x 8.0 x 3.3 cm (6.8 x 3.15 x 1.3 inches) Weight: 340 grams (12.0 oz.) With battery
Input Protection	To 400 volts peak 50/60 Hz AC or DC
Voltage Warning	At maximum of Safety Extra Low Voltage limits (60V peak AC or DC) • Measurement continues while warning is displayed
Measurement Method	Spread Spectrum Time Domain Reflectometry (SSTDR)
NVP (VOP) Range	20.0 to 99.9%
NVP Accuracy Range	$\pm1\%$ with known NVP and consistent cable parameters
Maximum Length	3,000 ft on cables with low attenuation
Common Cable Length Ranges	Coaxial Cable - 0 to 2,000 feet Data Cable - 0 to 1,500 feet Electrical Cable - 0 to 1,000 feet
Tone Generation	4 selectable tone cadences centered on 1 kHz • Constant output amplitude of 3 Vp-p
Power	4 AA alkaline batteries • Standby: 4 years • Active: 15 hours average
Battery Low Level	Approximately 4 volts
Operating Environment	 Operating temperature: 0 to 50°C (32 to 122°F) Storage temperature: ·20 to 60°C (·4 to 140°F) Humidity: 10% to 90%, non-condensing Altitude: 3,050 meters (10,000ft) maximum
Compliance	C E Complies with Conformité Européenne directives.


Kit Includes



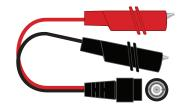
CA001 Cable Assembly, Insulated Push-On F to RJ45 Plug

Innovation

3



CA003 Cable Assembly, Insulated Push-On F-Conn to Alligator Clips



CA002 Cable Assembly, Insulated

BNC to Alligator Clips





AD001 F-Connector Coupler, High Performance F81

AD002 Adapter, F-Jack to BNC Jack



Made in USA

T3 Innovation 808 Calle Plano Camarillo, CA 93012

www.t3innovation.com

Contact Us: (805) 233-3390